# Michigan Overdose Fact Sheet

**Anishinabek Strategic Prevention Framework** 

#### Opioid overdose have risen at higher rates

Over the past decade synthetic opioids have become one of the main causes of unintentional overdose in Michigan. **Opioid Poly-Drug rates** show that opioids have been present in the majority of overdoses

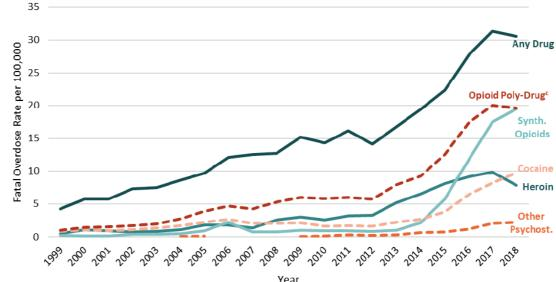
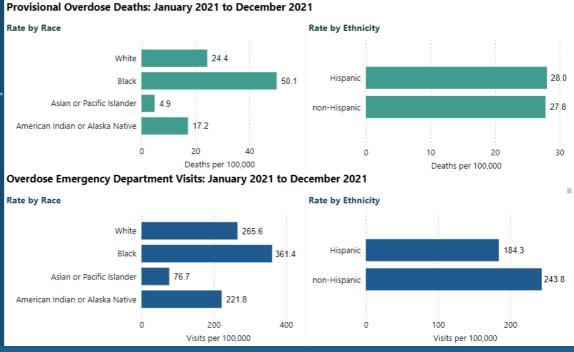


Figure 1. Age-adjusted unintentional and undetermined intent fatal overdose rate per 100,000<sup>a,b</sup> among Michigan residents 12 years or older by drug contributing to cause of death, 1999-2018

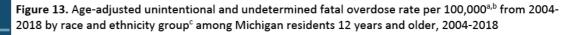
### Statewide Overdose Deaths and Emergency Visits

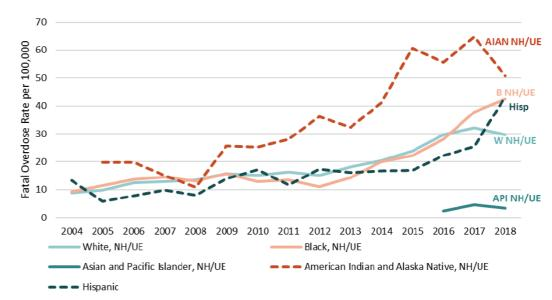
AI/AN statewide rates were third highest. However, rates in regions or counties with higher AI populations AI/AN rates were often highest. For more info visit www.michigan.gov/opioids/ category-data



#### AI/AN


From 2004-2018 AI/AN had the highest rate of fatal overdoses in the state of Michigan.





## Opioids lead cause of overdose in AI/AN

Opioids were involved in the majority of overdose deaths among Al/AN in the year 2018. Opioid poly-drug rate shows that at least one opioid was present at time of overdose highlighting the danger of mixing drugs and the increase of street drugs being cut with fentanyl.



Information for this infographic comes from 2018 Overdose Health Equity Report and Michigan Overdoes to Data Dashboard